FREE FLOAT STEAM TRAP

MODEL JH7.5RX CAST STEEL

FREE FLOAT STEAM TRAP WITH THEROSTATIC AIR VENTING

Features

TLV

A reliable and durable cast steel^{*} free float trap with tight shut-off for use on medium to largesize process equipment.

- 1. Self-modulating free float provides continuous, smooth, low velocity condensate discharge as process loads vary.
- 2. Constant water-seal design ensures steam-tight seal, even under low-load conditions.
- 3. Only one moving part, the free float, eliminates concentrated wear and provides long maintenancefree service life.
- Thermostatic capsule with "fail open" feature vents air automatically until close-to-steam temperature for rapid start-up, increased productivity and even heating. 5. Easy, inline access to internal parts simplifies cleaning
- and reduces maintenance costs.
- 6. Built-in screen with large surface ensures trouble free operation.
- * Stainless Steel bodies available on request

Specifications

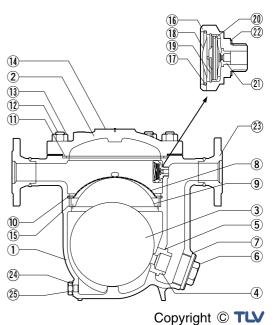
Alton C TUN Sector

Model	JH7.5RX				
Connection	Flanged				
Size	DN 40, 50, 80				
Orifice No.	1, 2, 5, 10, 14, 22, 32				
Maximum Operating Pressure (barg) PMO	1, 2, 5, 10, 14, 22, 32				
Maximum Differential Pressure (bar) ΔPMX	1, 2, 5, 10, 14, 22, 32				
Maximum Operating Temperature (°C) TMO	240				
Subcooling of X-element Fill (°C)	up to 6				
Type of X-element B					

PRESSURE SHELL DESIGN CONDITIONS (NOT OPERATING CONDITIONS): Maximum Allowable Pressure (barg) PMA: 46 1 bar = 0.1 MPa Maximum Allowable Temperature (°C) TMA: 400

To avoid abnormal operation, accidents or serious injury, DO NOT use this product outside of the specification range. Local regulations may restrict the use of this product to below the conditions quoted.

No.	Description	Material*	DIN	ASTM/AISI*	
1	Body	Cast Steel SCPH2	1.0619	A216W Gr. WCB	
2	Cover	Carbon Steel A105	1.0460	60 A105	
3 F	Float	Stainless Steel SUS316L	1.4404	AISI316L	
(4) R	Orifice	Cast Stainless Steel SCS2A	1.4027	A217 Gr. CA15	
(5) MR	Orifice Gasket	Soft Iron SUYP	1.1121	AISI1010	
6	Orifice Plug	Stainless Steel SUS303	1.4305	AISI303	
7) MR	Orifice Plug Gasket	Soft Iron SUYP	1.1121	AISI1010	
(8) R	Screen	Stainless Steel SUS430	1.4016	AISI430	
9	Screen Holder	Stainless Steel SUS304	1.4301	AISI304	
10	Snap Ring	Stainless Steel SUS304	1.4301	AISI304	
11 MR	Cover Gasket	Stainless Steel/Graphite SUS304		AISI304	
12	Cover Bolt	Alloy Steel SNB16	1.7711	A193 Gr. B16	
13	Cover Nut	Carbon Steel S45C	1.0503	AISI1045	
14	Nameplate	Stainless Steel SUS304	1.4301	AISI304	
(15)	Screen Holder Retainer	Stainless Steel SUS304	1.4301	AISI304	
16 ×	X-element Case	Cast Stainless Steel SCS13A	1.4308	A351 Gr. CF-8	
17 x	Snap Ring	Stainless Steel SUS304	1.4301	AISI304	
(18 X	X-element Screen	Stainless Steel SUS304	1.4301	AISI304	
(19 X	Spring Clip	Stainless Steel SUS304	1.4301	AISI304	
20 ×	X-element	Stainless Steel	_	_	
21) X	Air Vent Valve Seat	Stainless Steel SUS630	1.4542	AISI630	
22 MR	X-element Case Gasket	Soft Iron SUYP	1.1121	AISI1010	
23	Flange (40,50)	Carbon Steel A105	1.0460	A105	
	Flange (80)	Cast Steel A216 Gr.WCB	1.0619	A216W Gr. WCE	
24) MR	Orifice Plug Gasket	Soft Iron SUYP	1.1121	AISI1010	
25	Drain Plug	Carbon Steel S25C	1.1158	AISI1025	



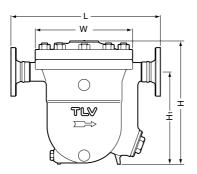
* Equivalent materials

Replacement kits available: (M) maintenance parts, (R) repair parts, (F) float, (X) X-element unit

TLV

Dimensions

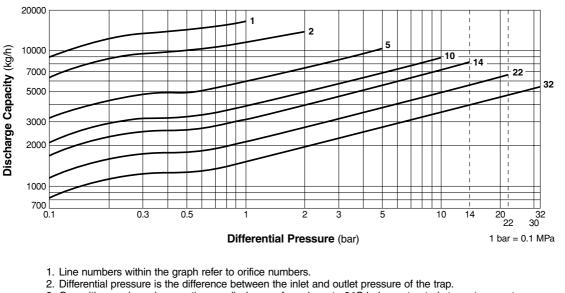
• JH7.5RX Flanged



JH7.5RX Flanged (mm)										
DN	DIN 2501 PN25/40	-	ME Cla 300RF	ass 600RF	Н	Ηı	φW	Weight* (kg)		
40	472	471	478	494	389				62	
50	476	475	481	500		291	305	63		
80	504	504	514	533				72		

Other standards available, but length and weight may vary * Weight is for DIN PN 25/40

Discharge Capacity



3. Capacities are based on continuous discharge of condensate 6 °C below saturated steam temperature. 4. Recommended safety factor: at least 1.5.

DO NOT use traps under conditions that exceed maximum differential pressure, CAUTION as condensate backup will occur!

Manufacturer





ISO 9001/ISO 14001

Copyright © **TLV**

http://www.tlv.com

SDS U2000-190 Rev. 2/2004 Specifications subject to change without notice.